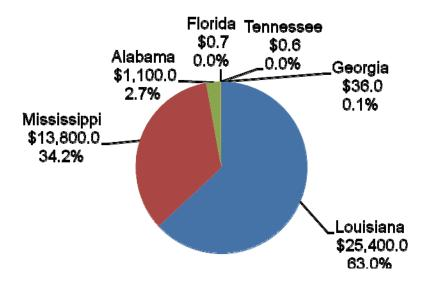


HURRICANE KATRINA FACT FILE

March 2010

In 2005, Hurricane Katrina generated the largest single loss in the history of insurance – \$41.1 billion and more than 1.7 million claims – across six states. This number does not include \$16.1 billion in losses from flooding insured by the National Flood Insurance Program or \$2 billion to \$3 billion of insured damages to off-shore energy facilities.

HURRICANE KATRINA INSURED LOSSES BY STATE* (\$ MILLIONS)



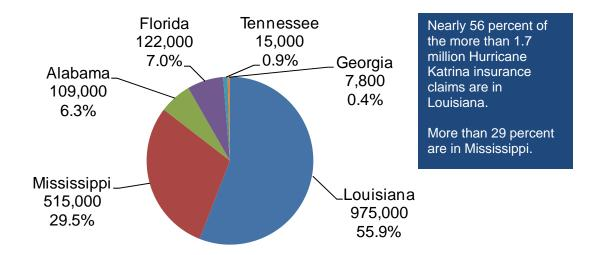
Louisiana accounted for 63 percent of the \$41.1 billion insured losses from Hurricane Katrina.

Mississippi accounted for one-third.

*As of June 8, 2006.

Source: PCS division of ISO.

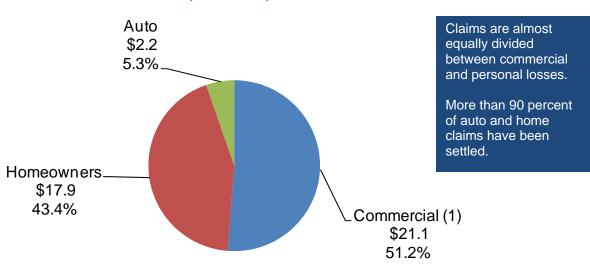
HURRICANE KATRINA CLAIMS BY STATE*



*As of June 8, 2006.

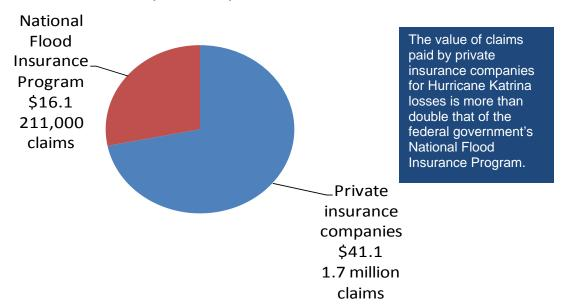
Source: PCS division of ISO.

HURRICANE KATRINA INSURED LOSSES BY LINE (\$ BILLIONS)

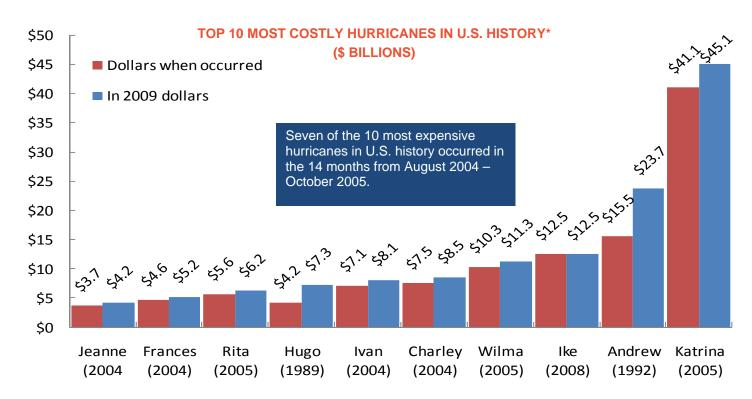


- (1) Does not include offshore energy and marine losses estimated at \$2 billion to \$3 billion.
- (2) Does not include flood losses insured by the National Flood Insurance Program. Source: PCS division of ISO.

PRIVATE/PUBLIC INSURANCE CLAIMS PAYMENTS FOR HURRICANE KATRINA (\$ BILLIONS)



Sources: PCS division of ISO; National Flood Insurance Program.



Sources: ISO/PCS; Insurance Information Institute.